

## **Archery**





This workbook can help you but you still need to read the merit badge pamphlet.

This Workbook can help you organize your thoughts as you prepare to meet with your merit badge counselor. You still must satisfy your counselor that you can demonstrate each skill and have learned the information. You should use the work space provided for each requirement to keep track of which requirements have been completed, and to make notes for discussing the item with your counselor, not for providing full and complete answers.

If a requirement says that you must take an action using words such as "discuss", "show",

"tell", "explain", "demonstrate", "identify", etc, that is what you must do.

## Merit Badge Counselors may not require the use of this or any similar workbooks.

No one may add or subtract from the official requ The requirements were last issued or revis	irements found in Boy Scout Requirements (Pub. 33216 – SKU 637685). sed in 2016 • This workbook was updated in June 2017.
Scout's Name:	Unit:
Counselor's Name:	
	ts.Org • <a href="http://www.MeritBadge.Org">http://www.MeritBadge.Org</a> or suggestions about this <a href="workbooks@USScouts.Org">workbooks@USScouts.Org</a> rements for the <a href="merit badge">merit badge</a> should be sent to: <a href="merit.Badge@Scouting.Org">Merit.Badge@Scouting.Org</a>
1. Do the following:	
a. State and explain the Range Safety Rules:	
1. Three safety rules when on the shooting	line
Rule:	
Explanation:	
Rule:	
Explanation:	
Rule:	
Explanation:	

Workbook © Copyright 2017 - U.S. Scouting Service Project, Inc. - All Rights Reserved Requirements © Copyright, Boy Scouts of America (Used with permission.)

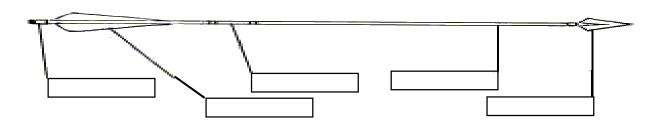
Demonstrate how to safely carry arrows in your hands.

c. Tell about your local and state laws for owning and using archery tackle.

	,	 		
1				
1				
1				

## 2. Do the following:

a. Name and point to the parts of an arrow.



b. Describe three or more different types of arrows.

Туре	
Description:	
Туре	
Description:	
Туре	
Description:	
Туре	
Description:	
Туре	
Description:	

Archery	,	Scout's Name:
C.	Name the	e four principle materials for making arrow shafts.
	1.	g the state of the
	2.	
	3.	
	4.	
d.	Do ONE	of the following:
	□ a.	Make a complete arrow from a bare shaft using appropriate equipment available to you.
		OR
e.		To demonstrate arrow repair, inspect the shafts and prepare and replace at least three vanes, one point, and one nock. You may use as many arrows as necessary to accomplish this. The repairs can be done on wood, fiberglass, or aluminum arrows.
€.	Explain	low to properly care for and store arrows.
3. Do	the followi	ng:
a.	Explain tl quivers.	he proper use, care, and storage of, as well as the reasons for using, tabs, arm guards, shooting gloves, and
	Tabs:	
	Arm gua	ards:
	Shootin gloves:	9
	gioves.	
	Quivers	

b. Explain the following terms: cast, draw weight, string height (fistmele), aiming, spine, mechanical release, freestyle, and barebow. Cast: Draw weight: String height (fistmele): Aiming: Spine: Mechanical release: Freestyle: Barebow: c. Make a bowstring using appropriate materials. Explain the following: The importance of obedience to a range officer or other person in charge of a range The difference between an end and a round.

Scout's Name: \_\_

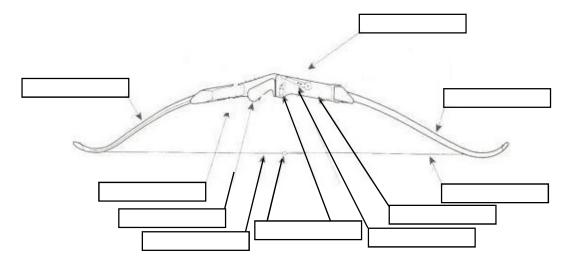
Archery

C.	The differences among field, target, and 3-D archery
d.	How the five-color Federation Internationale de Tir à l'Arc (FITA) (World Archery Federation) target is scored.
e.	How the National Field Archery Association (NFAA) black and-white field targets and blue indoor targets are scored.
	Black and-white field
	targets:
	Blue indoor targets:
	Ç
f.	
	The elimination system used in Olympic archery competition
	The elimination system used in Olympic archery competition
	The elimination system used in Olympic archery competition
	The elimination system used in Olympic archery competition
	The elimination system used in Olympic archery competition
	The elimination system used in Olympic archery competition
	The elimination system used in Olympic archery competition
	The elimination system used in Olympic archery competition

Archery

Scout's Name:

- 5. Do ONE of the following options:
  - Option A-Using a Recurve Bow or Longbow
    - ☐ a. Name and point to the parts of the recurve bow or longbow you are shooting.



b. Explain how to properly care for and store recurve bows and longbows.

Apidin now to properly our	o for and otoro roo	di vo bowo ana i	311900110.	

c. Show the 10 steps of good shooting for the bow you are shooting.

1.	
2.	
3.	
4.	
5.	
6.	
7.	
8.	
9.	
10.	

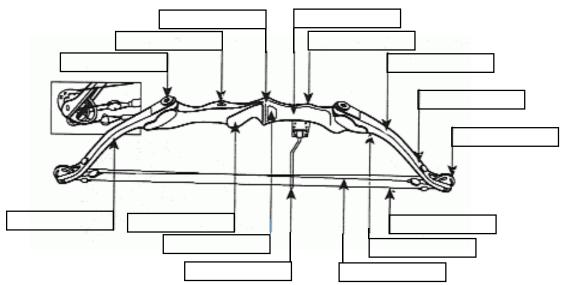
Demonstrate the proper way to string a recurve bow or longbow. Using a bow square, locate and mark with dental floss, crimp-on, or other method, the nocking point on the bowstring of the bow that you are using. Do ONE of the following: 1. Using a recurve bow or longbow and arrows with a finger release, shoot a single round of ONE of the following BSA, USA Archery, or NFAA rounds: a. An NFAA field round of 14 targets and make a score of 60 points Date: Score b. A BSA Scout field round of 14 targets and make a score of 80 points Date: Score c. A Junior 900 round and make a score of 180 points Date:\_\_ Score \_\_\_\_\_ d. An FITA/USA Archery indoor round I and make a score of 80 points Date:\_\_\_\_\_ Score e. An NFAA indoor round and make a score of 50 points Score Date: (The indoor rounds may be shot outdoors if this is more convenient.) OR Shooting 30 arrows in five-arrow ends at an 80-centimeter (32-inch) five-color target at 10 yards and 2. using the 10 scoring regions, make a score of 150. Date:\_\_\_\_\_ Score \_\_\_\_\_ OR 3. As a member of the NAA's Junior Olympic Archery Development program (JOAD), achieve the level of green, purple, and gray stars as part of a JOAD Club indoor or outdoor season with your chosen style of archery equipment OR

4. As a member of the NFAA's Junior Division, earn a Cub or Youth 100-score Progression Patch.

Scout's Name: \_

Archery

- Option B-Using a Compound Bow



Explain how to properly care for and store compound bows.

c.	Show	the 10 steps of good shooting for the bow you are shooting.
	1.	
	2.	
	3.	
	4.	
	5.	
	6.	
	7.	
	8.	
	9.	
	10.	

☐ d.	Exp	plain why it is necessary to have the string or cable on a compound bow replaced	at an archery shop.
e.		eate and mark with dental floss, crimp on, or other method, the nocking point on the tyou are using.	e bowstring of the bow
f.	Do	ONE of the following:	
	1.	Using a compound bow and arrows with a finger release, shoot a single round of BSA, USA Archery, or NFAA rounds.	one of the following
		a. An NFAA field round of 14 targets and make a score of 70 points  Date:	Score
		b. A BSA Scout field round of 14 targets and make a score of 90 points  Date:	Score
		C. A Junior 900 round and make a score of 200 points  Date:	Score
		d. An FITA/USA Archery indoor* round I and make a score of 90 points  Date:	Score
		e. An NFAA indoor* round and make a score of 60 points  Date:	Score
		(The indoor rounds may be shot outdoors if this is more convenient.)	
	OR		
	2.	Shooting at an 80-centimeter (32-inch) five-color target at 10 yards and using the make a score of 160. Accomplish this in the following manner:  Shoot 15 arrows in five-arrow ends, at a distance of 10 yards  AND	e 10 scoring regions,
		Shoot 15 arrows in five-arrow ends, at a distance of 15 yards.	
		Date:	Score
	OR		
	3.	As a member of the NAA's Junior Olympic Archery Development program (JOAL green, purple, and gray stars as part of a JOAD Club indoor or outdoor season wo farchery equipment	
	OR		
	4.	As a member of the NFAA's Junior Division, earn a Cub or Youth 100-score Prog	gression Patch.

Scout's Name: \_

When working on merit badges, Scouts and Scouters should be aware of some vital information in the current edition of the *Guide to Advancement* (BSA publication 33088).Important excerpts from that publication can be downloaded from <a href="http://usscouts.org/advance/docs/GTA-Excerpts-meritbadges.pdf">http://usscouts.org/advance/docs/GTA-Excerpts-meritbadges.pdf</a>.

You can download a complete copy of the Guide to Advancement from <a href="http://www.scouting.org/filestore/pdf/33088.pdf">http://www.scouting.org/filestore/pdf/33088.pdf</a>.

Archery